International Journal of Engineering Sciences & Management implementation of distance learning for enterpreneurship in kazakhstan

Kintonova A.Zh.¹ & Uspanova N.S.²

*1Faculty of Information Technologies, L.N.Gumilyov Eurasian National University, Astana, Kazakhstan ²Department of Social and Humanitarian Disciplines of JSC "Financial Academy" Astana, Kazakhstan

ABSTRACT

The article do analysis of entrepreneurship in the Republic of Kazakhstan. The article touches upon the problem of the need to create an educational portal of distance learning for entrepreneurial business of the population of Kazakhstan. The paper provides an analysis of existing business entities in Kazakhstan. The paper describes the prospects for the development of distance learning for unemployed youth. Development of distance learning can contribute to the development of small and medium enterprises in the regions of Kazakhstan. The advantages of distance learning are described.

Keywords: entrepreneurial business, small and medium enterprises, distance learning, educational portal of distance learning, distance learning services to working professions, market research.

I. INTRODUCTION

An important element of social protection of population of Kazakhstan is the employment and retraining programs. Analysis of the Kazakhstan market of distance education services has shown that the distance education service is poorly developed and is mainly represented by individual universities and sites that primarily advertise the distance learning services of Russian universities in Kazakhstan [1].

One of the possible ways of solving the problem is distance learning, which provides an opportunity for the unemployed population, including the unemployed youth of the regions, to get a profession on the spot and a qualified consultation to open individual entrepreneurial business without leaving, and thereby contribute to the development of small and medium-sized businesses in the regions.

The portal of distance learning will allow training unemployed people for various types of entrepreneurial business and working professions in all regions of the country. The process of distance learning can be accompanied by a rich and diverse educational material: video materials of domestic and foreign teachers, professors, as well as practitioners - producers; electronic materials (presentations, textbooks and books); intermediate and final test tasks; training programs; mobile services (mobile applications for training).

II. AN ANALYSIS OF ENTREPRENEURIAL BUSINESS IN KAZAKHSTAN

According to the data of June 1, 2017, the total population of Kazakhstan is 18 014 200 [1, 2].

"Kazinform" International new agency referring to the press of the Committee on Statistics of the Republic of Kazakhstan reports that the population of the country as of August 1, 2017 was 18054.0 thousand people.

It occupies the 63rd place in the list of countries by population. The average density is just over 6.60 people per km² (184th in the list of countries for population density) [3].

The development strategy of Kazakhstan until 2050 envisages bringing the share of small and medium-sized businesses in the economy from the current 25.6% to 50%. In this regard, the Government of the Republic of Kazakhstan is carrying out purposeful work on improving the business climate and supporting domestic entrepreneurs. The results of this work are reflected in international ratings.

In Kazakhstan, the development of entrepreneurship is one of the priorities of the state's economic policy, and the Government is striving to form a middle class and a competitive dynamic business community focused on the creation of new high-tech industries with the highest added value.

According to the statistics committee of the Ministry of the National Economics of the Republic of Kazakhstan, at the beginning of 2016, the population of Kazakhstan was 17 670 579 people, which is 252 906 more than in the same period last year. At the end of 2015, the balance of migration in the country was minus 13 466 people, while the balance of migration in urban areas was more than 50 000 people, and in rural areas, minus 63 529 people [4].

According to the departments of coordination of employment and social programs of regions, in Almaty and Astana, for January-March 2017, 155.5 thousand citizens applied for employment. There were 76.3 thousand people or 49.1 percent residents of rural areas, who applied for employment.

As of April 1, 2017, 70.9 thousand people were registered with employment agencies, 37.5 thousand of them, 52.9 percent were people in rural areas. Among the unemployed people, there were 40.3 thousand people or 56.8 percent of the woman, 33.4 percent, i.e. 23.7 thousand people of youth aged 16-29 years [5].

Small businesses are mobile and therefore feel most confident in the production of goods and services, where supply and demand depend on the changing range and taste of consumers. Small business enterprises and, in general, small businesses have taken their place in economic activity, which is maximally geared to regional and local needs.

Small business, reacting quickly to changes in market conditions, gives the market economy the necessary flexibility. A significant contribution is made by small businesses in the formation of a competitive environment, the implementation of a breakthrough in a number of important areas of scientific and technological progress; also it cannot be forgotten that small businesses have less impact on the environmental situation.

Analyzing the official statistics on the subjects of small and medium-sized enterprises, the following situation developed [6].

As of January 1, 2016, the index for the registered subjects of small and medium-sized enterprises (SMEs) decreased in comparison with the year 2014 by 8.1% (135 775 units) and was 1 530 341 units, as shown in Figure 1.

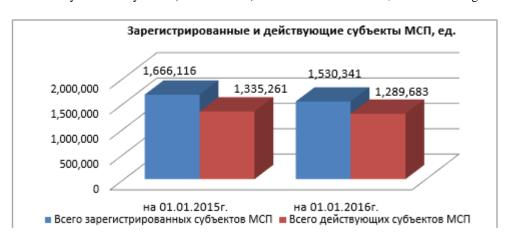


Fig.1 - Registered and active subjects of SMEs, units

Considering the dynamics of registered SMEs subjects in terms of organizational and legal forms for the period 2013-2015, we can note the following. Number of legal entities of small and medium-sized enterprises in the three years increased by 15.5% in absolute terms (40 288 units). The decline in three years is observed in two forms: individual entrepreneurs decreased by 4.2% (45 693 units) and farm enterprise by 0.13% (231 units).

Analyzing the information on the registered subjects of SMEs in the context of the regions, it is possible to identify the regions with the smallest and largest indexes.

The largest share of registered subjects of SMEs as of January 1, 2016 occupied: Almaty 15.8% (241 103 units), South Kazakhstan region 13.8% (211 433 units), Almaty region 11.8% (181,143 units), Astana 8.1% (124 045 units), East Kazakhstan region 7.8% (118,947 units).

The smallest share as of January 1, 2016 was in the following regions: North Kazakhstan region 2.6% (40 074 units), West Kazakhstan region 3.0% (45 401 units), Kyzylorda region 3.1% (46 868 units), Pavlodar region 3.4% (52 369 units), Mangistau region 3.6% (54 357 units).

Regarding the registered SMEs in Kazakhstan in terms of organizational and legal forms, the situation is as follows.

The largest share of registered legal entities takes the following regions: Almaty 31.7% (95 407 units), Astana 15.0% (45 234 units), South Kazakhstan 8.2% (24 740 units), Karagandy region 7.1% (21 203 units), East Kazakhstan region 5.0% (15 125 units).

The number of operating SMEs in the country for 2015 and 2016 are compared in Figures 2-3



Fig. 2 - Operating SMEs in Kazakhstan, units



 $Fig. \ 3-The \ share \ of \ operating \ SME \ entities \ from \ registered \ SME \ entities \ in \ the \ Republic \ of \ Kazakhstan, \ \%$

The data cited indicate that in Kazakhstan the interest of the population in engaging in entrepreneurial activities, unfortunately, is declining. The main reasons for the low potential of new business ventures are: the lack of competences of start-up entrepreneurs, weak elaboration and adaptation of business ideas to changing conditions, as

well as the impact of global crisis phenomena, which in turn negatively affects business competitiveness and, as a result, leads to "freezing" business or its closure.

The operating entities of SMEs in terms of organizational and legal forms by region are shown in Figure 4



Fig.4 - The operating entities of SMEs in terms of organizational and legal forms by region, units

At the regional level, small businesses are concentrated on the most industrialized and densely populated areas.

In the regions of Kazakhstan small business by more than 80% focused on regional markets (more than 90% in the urban and regional trade and construction); and even in relation to industry, where regional orientation is more than 70%.

The observed tendency of the decline in SME suggests that existing forms and institutions for supporting small business are not sufficiently effective; the crisis phenomena to a greater extent force the SME to curtail or go into the shadow [5].

The smallest employment in SMEs was recorded in Kyzylorda region - 2.7% (86 249 people), Mangystau region - 3.3% (106 483 people), West Kazakhstan region - 3.4% (108,100 people), North Kazakhstan region - 3.4% (109 940 people), Atyrau region - 3.7% (11 323 people), as shown in Figures 6-7 [6].

As we can see from the above data, the unemployed population of peripheral regions can be potential consumers of distance learning services to professions and types of entrepreneurial business, especially the unemployed population of such regions as: Kyzylorda region, Mangystau region, West Kazakhstan region, North Kazakhstan region, Atyrau region, who have low rates of employment in SMEs.

As we can see from the data presented, in all areas of the SME, in order to help them develop (except for "Agriculture, Forestry and Fisheries" and "Wholesale and retail trade", "car repairs"), special courses can be developed and presented remotely in the distance learning portal.

At the regional level, small businesses are concentrated on the most industrialized and densely populated areas. In this connection, the distance learning portal will be partially free of charge to teach remotley in Kazakh, Russian languages residents of the peripheral regions of Kazakhstan.

From the above statistics, it can be concluded that for the stable growth of SME indexes, there is a need for partially and free of charge distance learning of professions and business basis of the unemployed population of the regions of the country (basic level of training for professions - free, advanced level - paid), also a need to improve the qualifications of those who could not stand the competition and folded their business.

Market research was conducted - studying the market of potential consumers of distance learning services to workers' professions and professional types of entrepreneurial business, according to the Committee on Statistics of the Ministry of National Economy of the Republic of Kazakhstan (hereinafter referred to as the MNE RK).

According to the Committee on Statistics of the MNE RK at the beginning of last year, the number of young people was about 4 million 100 thousand people, i.e. a little less than a quarter of the total population. Of these, about 60% are regional youth, not urban, i.e. from auls, villages, small towns, mainly Kazakh-speaking [7]:

	2015			2016					2017	
	3 кв	4 кв	год	1 кв ⁴⁾	2 кв		4 кв	год	1 кв	2 кв
Labor force, thousand people	9078,4	8961,8	9074,9	8835,4	8932,3	9031, 3		8 998,8	8 893,4	
Employed population, thousand people	962A E	8510,7	9672 9	8388,4	8484,9	8586, 6		8 553,4	8 454,2	
• •	0034,5	0510,7	0023,0	0300,4	0404,9		0 522,5	0 555,4	0 454,2	
Wage workers, thousand people	6294,9	6225,1	6294,9	6262,3	6305,7	6361, 3	6 361,5	6 342,8	6 353,5	
Self-employed,						2225,				
thousand people	2339,7	2285,6	2328,9	2126,2	2179,2	4	2 160,9	2 210,5	2 100,7	
Unemployed										
population,										
	443,8	451,0	451,1	447,0	447,4	444,7	441,3	445,5	439,2	
Unemployment rate, %	4,9	5,0	5,0	5,1	5,0	4,9	4,9	5,0	4,9	
Youth unemployment rate, % (aged 15-	4,1	4,6	4,1	4,2	4,0		3,9	3,8	3,8	
Youth unemployment rate, % (aged 15-	4,2	4,5		4,4	4,2		4,2	4,1	3,9	
Long-term unemployment rate, %	2,4	2,3	2,4	2,1	2,2	2,2	2,4	2,2	1,9	
People who are not part of the labor force,						3782,				
thousand people	3603,2	3632,5	3680,1	3864,8	3897,8	5	3 832,3	3 855,0	3 919,5	

¹Age of young people according to the standards of the International Labor Organization

² Age of young people in accordance with the Law of the Republic of Kazakhstan "On State Youth Policy in the Republic of Kazakhstan"

The data are given taking into account the adjusted population according to the results of the 2009 Population Census. Hereinafter, data are generated in accordance with the new employment standards (19th The International Conference of Labor Statisticians (ICLS), The International Labor Organization (ILO)) [8].

The number of unemployed in January 2016 amounted to 457.6 thousand people, the unemployment rate - 5.1%. In the employment agencies officially, 66.3 thousand people were registered at the end of January - this is almost more than in the previous month. The share of registered unemployed was 0.7% of the economically active population. Such data are given by the Committee on Statistics of the Ministry of Economy of the Republic of Kazakhstan. It should be noted that in December 2015 the number of unemployed was 455.8 thousand people. At the same time, an increase in the number of unemployed Kazakhstanis has been observed since September last year.

"In the economy of the republic in January 2016, 8.5 million people were employed. Among the employed population, the number of employees in this period is 6.2 million people, which is 73.1% of the total number of employees. According to the data of the fourth quarter of 2015, out of the total number of self-employed people, the share of productive workers was 78%, unproductive employment - 22%. The level of hidden unemployment for this period was 0.4% (33.3 thousand people) out of the economically active population", - was said in the message. [9].



In the data below for 2015, you can see the approximate number of potential customers:

Table 1- Economically active population, thousand people: total - 9074.9, of which city - 5149.6, village - 3925.3

		* II 2000	на оформ	индерени	на основа	нии итого	в выбор	очисто о	болнасван	ER IZRRTO	сти касел	SHOUX.			
Telogal		140													
Экономически актипное население, тыс. человек	1 m 2015 1920			2 to 2015 reas			3 km 2015 7028			A see 2015 TARR			2015 rag		
Destruction of the Control of the Co	acers	ropes	0000	HORTS	тород	2828	MINTO	теры	CESS	BOTT	ropes	ceate	MARKS	reges	CB.700
Peryima Kautan	\$396,5	5666,1	3530,5	M23,8	5138,3	3335,5	- 報答。	\$159,7	3918,4	1941,8	5002,2	3573,0	9674,9	5149.5	3925,3
Anianecus	46,0	200,2	27.5	#4.2	201.4	250	43.5	290,3	225,2	455,5	218.6	235,7	+4,1	201	36
Accelucus	4034	2%2	383	#4,2	2212	160	493	\$72.5	363	46,2	277,2	161.1		2758	160.6
Animeous	100,4	3412	1222	1000.6	223	750	309.1	2023	791.4	100,1	246	14.2		20.1	190,5
Anapayosan	297,0	152.7	143	300,4	1343	1463	115,1	1564	131.7	317,5	151.4	160,4	312,2	121.5	126,4
Sange-Easternacean	312,0	1503	173	33,4	120,4	173	334,9	125,0	190	137,9	131,4	191	310,2	1853	179,4
Enderses	250,2	223,8	3063	342,6	201.5	331,6	37.1	\$59.5	328,3	259,3	298.8	529,2	259.3	202.5	126.5
Хиречения	754.7	3713	141.2	111,6	5902	140.6	752,0	60L6	195,4	733,6	5713	100	730,6	3823	141.2
Kochanalcaza	303	2762	263	227.5	2763	20,5	227,3	2763	250,4	303	261.1	362	220,3	2703	250.3
Canadoppenings	39.2	129.3	190.0	30.1	127.9	194.2	325,4	121.1	196.6	3112	121.4	195,6	325,2	129.6	195,6
Маечетвурця	262	136.9	1053	193	139.1	100.1	100,4	963.7	2567	260,9	1210	223	292,1	127,3	134,5
Тим-Кашитина	1378.2	552.5	625,6	1255,4	53.4	794,0	1397,3	4943	70.0	1349,6	40.1	625.6	1216.6	575	990,3
Святиврокая	-012	294.0	143	46.6	291.9	14.1	413.6	291.5	131.2	461	2953	145.4	-	291.0	146
Северо-Кашистиятия	100	1311	185.5	341,2	161.6	291,8	344,5	103	200.0	312,4	130.0	200,4		1343	200.5
Волоче-Епактичная	171.5	402.5	200.0	725,7	66	285,0	712,6	4569	265	729.0	4013	313		406.1	36.6
r. Arrana	433	471.5	-	456.6	454.5		48.7	4813		485.8	:400	-	40.1	401	-
r America	103	822		112.1	182.1	-	194.0	194.0		221.4	151.4		80.1	101.0	

Table 2 - The proportion of economically active population at the working-age population (from 16 to 63), thousand people: a total of 82.1, of which city - 81.0, village - 83.5

Telescal	ioiai	of 82	.1, <i>0</i> j	WILL	ıcııy	- 01.0	, viiiu	ge - o	J.J			-	-		Š.
Доля экономически активного населения в числениости васеления в трудоспособном возрасте (от 16 до 63 лет)	l is 2015 rem	тери	O)SII	2 mg 2015 2028 BORTO	ropus	SATE .	3 sia 2015 mas sorre	roped	0.00	4 to 7015 roza	герад	0.30	2015 reg	royea	0.10
Република Канасстан	82,0	11,1	13.7	n,	80,5	10,7	II)	11,4	10,5	82,1	10,5	83,7	82,1	\$1,0	\$1
Assensessar	90.1	90,9	89,4	18,1	99,3	90.1	57,6	T.J	17,4	19,1	90,8	13,5		19,1	
Astroforcean	12.2	622	10,2	12.5	11,6	100	83.9		\$3.9	11,1	12.9	14,0	12.7	12,2	1
Ananesia	14,6	11.1	14,5	10	50,9	12,3	36,4	14.6	16,9	163	16.5	16.5	16.5	14.1	
Аперауокая	12.0	173	108	10.2	11.2	71.6	17.6	19.5	83	11,10	39.6	344	123	11.7	-
Запано-Калактичноми	10,4	70	11,1	th	75,7	17.9	9.7	30	56,9	10,2	71,6	10,7	122	763	0 3
Xademan	90,2	78,6	10,7	512	16,0	10	90,3	101	12,1	12,1	16,1	15,7	tu	17,9	
Хариганцияская	50,9	81.2	50,0	92	79,0	79,5	12.5	\$4.1	75	12,1	11.7	11.1	11.0	11,1	1
Zormakous	\$9,5	93	99,3	12,0	89,1	10.5	17,1	15,5	16.0	58,5	13.3	86,0	15	\$7,6	
Химпоронская	75,1	764	79,2	77,5	11,1	20	113	79.2	77,6	19.5	10	76,3	TIA	77,7	
Макентром	172	83	954	711	11,3	713	11.5	19.3	74.0	17,3	0.5	72,6	11.5	80	
Юино-Канассияская	16,2	711	11,1	124	70,4	19.5	348	6.1	93	14.2	11.5	19.2	143	19,6	
Пактиварская	163	53.4	95,2	\$7.6	14,9	95,5	56,2	10,5	95.1	16,1	94,5	97.5	363	54.2	
Свевую-Кацанстанская	16,3	\$3.6	113	10.3	19,5	\$7.5	363	10	10	15.2	\$1,4	\$5.0	16.6	55,0	
Зосточно-Ганастиковая	\$3,6	10.5	83.5	NJ	34,7	10.7	53.9	10	13,6	14,4	94,7	\$3,9	14.0	\$4,5	
r. Acrasa	13,1	0.0	194	10,4	33,4	10	14,5	10	36	54.7	94.1	1.0	343	16,5	
z. Aniens	73.5	71.5	0.0	19.2	79.2	-	79,0	79.0		71.5	71.5		79.0	79.1	

Table 3 - Unemployed population, thousand people: total - 451.1, of which city - 258.9, village - 192.3

100 Безработное маселение, тыс. человек	2112 2112 2113			3135 7135			3 sin 2015 Feile			2115 2115			201F rs.z		
121		*****	400	*****	FEDOR :	9881	10000	ropus	1000	more	repeat	1680		1986	18.00
32 Респрбиям Казарская	24470	243,4	183,9	MARK A	241,4	187,3	440,5	1007.7	194,2	483,0	281,6	1803	WE.3	200	STREET
133 Assumerosas	23,0	3,4	11.3	10.8	2.0	12,5	21,1	1,1	12.4	21,1	102	1136	21,1	8.4	11.
34 Acrefennas	21.5	15.8	- 13	20.9	15.7	1,6	21.2	11.5	3.4	21.8	14,0	13	23,6	11.7	t
23 Atsensous	22,4	15,2	26,0	46,3	14.4	34,0	61.2	10.0	35,1	44,3	10,0	19.9	49,2	11.2	372
135 Aregeyisse	14.8	5.0	1.0	19.7	1.0	9.5	13.9	4.3	5.8	12.4	9.3	1.0	17.5	6.3	8.
(1) Januaro-Kaussensona	14,5	1,3	1.0	16,6	- 0	8,0	10,0	3.4	5,4	11,0	1.2	3,2	16,4		1.
(3) Xeofutrose	23.9	12.8	11.1	21.8	14.9	13.8	26.6	11.7	100	28.1	12.4	13.3	28.5	12,0	340
(3) Херичныном	36,0	50,1	:33	35,4	363	5,8	\$1,2	32,4	4,2	26,6	\$13	8,3	36,0	26.0	4.
12) Kernenkoue	26.0	18.0	1.5	11,7	12.5	9,9	22.6	11.7	10.4	21.6	11.2	11.5	23.8	112	.30.
121 Econoptivicate	36,0	6,0	163	15,6	- 0	8,5	14.5	6.3	87	34,0	162	4.7	162	6.2	30.
[43] Marrier system	23.8	5.4	2.5	162	1,1	10	10.4	9.2	9,0	23.2	.53	8.0	24,9	- 13	1
(4) Euse-Eusernsons	61.2	27,7	11.5	63.9	267	38,2	16.2	34,8	11.3	93	23,7	19.6	41.8	21.1	
1.1.1 Desmosposes	20,8	14.5	6.3	20,3	14.7	1,6	20.6	19.1	2.5	21,3	13.2	6.2	25,0	14.3	- 4
це Север-Камитинови	14.1	1.1	50.5	153	6.7	11,6	14.6	6,3	14.4	26.3	3.8	10.1	34,5	6.1	30,
145 Boomwer Kasanomerouer	33.6	25.5	32.5	45,7	21,6	18.2	10,0	21.8	13.3	33.5	23.7	10.0	20,8	22.0	33,
127 F Acres	25.6	25.8		12,5	22.2		22.6	32.4		22,8	12.8		22,7	22,1	
UE r Amera	44,1	44.1		45.8	613		633	0.1		ALT	46.7		96,2	65.5	
143															
160 Telescoli															
Даля безработного населения в численности	No.	-		and the same			-			1000			2915 TOX		
ласеления в трудоспособиом возрасте (от 16 до 63 лет)		1		-	-	100	-	espea.	1000		PAPER			reput	1000
13. Республика Казалстан	4.2	43		4.2	-4	4.3	4,1	4.3	4,3	- 44	44	-44	4.2	4.1	4.2
154 Assistantian	4,1	- 11	4,9	4.6	4.2	1,0	- 65	4,7	4,9	4.5	6,6	4.6	4.2	- 42	2.6
155 Aemeleniaan	4,1	-41	4,8	3,9	4,0	3,8	4.2	2,6	4,2	4.2	4.3	4.0	4,1	4.2	4,
Ct Atuerement	4.2	4.5	4.2	4.2	5.5	1.8	4.1	4,6	3.8	4.2	5.5	4.4	4.2	4.5	

Table 4 - The share of the unemployed population at the working age (from 16 to 63), thousand people: total - 4.2, of which city - 4.1, village - 4.2

Tefratal	1 3.5														
Даля безработного населения в численности	000			The same			-			-			2015 roa		
паселения в трудоспособном возрасте (от 16 до 63 лет)	MARCO	ropes	030	100	гореа		ACRES	Pepela	-	MARK	repex		-	repea	220
Республика Казахстан	- 42	1.3	- 4	- U	42	- 41	4,3	43	43	42	, u	4,4	42	4.0	- 40
Assensess	43	4.1	- 43	4,5	- 0	1,0	- 0	42	45	- 43	4,4	U	4,5	4,1	
América	4,1	4.1	4,2	1.9	4,3	1,1	40	3.6	43	42	4.3	42	43	43	- 4
American	- 42	47	÷1	42	11	13	÷	4,5	1.5	42	1.5	- 66	42	+13	
Аперуона	4,1	1,5	4,3	4,1	4.5	3,6	4,6	17	12	42	2.4	1,1	4,3	3,5	- 4
Запро-Единтикова	4,1	1.7	4,4	4.1	17	4.2	13	3.7	41	42	3,5	4.6	- 40	37	+
Infector	4.0	41	1,5	4,1	4,6	3,9	.0	42	1.7	41	4,4	42	41	- 42	1
Тергионов	4,1	43	53	4,0	- 6	33	43	47	2.5	42	4,0	13	4.1	43	1,
Socranglesian	45	24	17	42	33	1.6	- 44	23	1.5	- 43	4,6	44	43	2,0	1
Тинторинских	13	1.6	42	3,9	3,8	4,0	3.9	3.8	1,3	13	1,8	3,3	3,9	3.7	- 4
Manacraptaes	4.1	4.6	1,5	4,0	3.5	4.3	42	3.5	4,5	43	2.6	43	4.0	5.5	4
Divio-Eurocus	4,0	1,5	42	4,0	3,6	4,6	1,5	1.7	3,8	42	3,3	43	1,9	37	
Пинтовром	43	4,2	4,4	42	43	1,6	43	45	42	44	44	43	43	43	4
Смещо-Кашистинския	43	1.0	1,0	4.1	42	13	- 47	4.1	2,1	- 63	1.1	2,0	4.5	4.0	
Зотин-Кашитерия	43	42	3,6	4,2	42	4.1	40	4,2	3,9	41	4,2	40	43	43	1
n Atrese	43	45		5,9	1,8		1,9	3,9	-	43	43		43	43	
: Anuty	4,6	4.6		42	42		- 41	4.3		43	43		43	43	

Table 5- Level of youth unemployment (16-21), thousand people: total - 4.4, of which city - 5.3, village - 3.7

Уровень молодежной безработицы (16-21	400			100			100						2015 rog		
aet), verdsek	8000	repea	0.00	8000	город	039	BIEFF	горед	030	Mero	repez	en	8000	ropea	03,700
85 Республика Казахстан	ij.	6,2	3,0	5,0	63	41	U	5,9	41	47	4,9	4,5	Ļļ	5,3	3.
16 Assensess	25	4,0	1.6	12	1.1	Ü	4,6	IJ	6,3	27	0,1	43	42	1.4	4,5
g7 Acrobiocias	0,7	0,0	1,3	13.1	20,7	0.5	2,4	2,5	82	3,8	4.2	23	2,0	2,7	5.9
pg American	2,6	43	1,4	1,2	4,6	1,9	1.1	7,5	2,9	2,1	4.1	1,5	1,5	23	1,5
39 Аскрауская	0,0	0,0	0,0	13	1,1	15	42	0,0	4.5	2,1	2,4	1,5	0,9	1,0	9.8
(б) Запаво-Калактичкая	2.1	0,8	2,6	5.0	82	1,9	15	0,0	1,5	12	26,5	1,0	3,5	3.6	3,5
Madianas	8,0	9,4	1,1	19	5,2	U	- 15	9,0	1,1	1,5	7,1	1,1	1,4	13	1,6
(2) Харагияличная	9,0	30,4	0,0	5,4	Đ	7,5	10,3	12,5	1,6	3.7	42	93	7,5	1,6	2.5
03 Korrentoue	5.2	6,5	1.5	17	2.3	15	3.5	1.9	47	1,9	1.0	3,5	12	1.7	1,3
54 Хинеоренизая	4,2	2,5	6,0	63	0,0	L9	1,2	12	4.5	9,5	20,9	6,9	1,3	5,4	5,9
55 Mariscrayoux	43	1,4	0,0	6.7	tt	43	9,5	5,0	14,5	11,3	18,9	9,3	13	12	13
(6 Date-Easterneous	0,8	1,0	0,1	1,5	0,0	1.0	2,5	1.9	2,1	43	4,4	43	1.5	2.1	2,6
07 Пакооварская	0,0	0,0	0,0	0,4	12	- 43	1,6		4.7	0,6	0,0	0,7	0,4	- 63	0,6
06 Северо-Казахстанизан	3,8	1,0	6,0		3.2	1.6	42	6,0	63	1,9	0.5	13	4,4	22	2,6
(g Волгон-Галастаная	1,7	10,9	2,5	9,4	10,7	13	4.5	3.3	6,0	1,9	2.8	13	6,9	13	- 65
10 r. Acresa	25,0	25,0		13	1,9		1,5	7,5	(4)	16,0	16,0		9,1	9,1	
11 r Amerie	6,5	6.5		17	17		1,1	12	+	3,4	5,4		62	62	

III. THE STATISTICS OF QUERIES ON SEARCH ENGINES

Market research was conducted - potential users of distance learning services to working professions and professional types of enterpreneural business through the identification of interest in the services of educational sites, portals: the statistics of queries on search engines were conducted. Statistics show that the demand for distance learning exists, especially with distance training courses. The results of the statistics are shown below visually.

STATISTICS BY SEARCHES: "advanced training" – 7 950 searches a month

Search statistics	Searches	a
	month	
advanced training	7 950	
distance advanced training	2 077	
distance learning advanced training	1 372	
+my university distance learning advanced training courses	997	
advanced training courses programs	939	
training + on courses	611	
professional training	568	
professional development + staff training	383	
training retraining + and further training	349	

MOBILE: searched with the phrase "advanced training" - 694 searches a month

TO BILL SOMEONE WITH the photos day where training of the beat ones a month.	
Search statistics	Searches a
	month
advanced training	694
distance learning advanced training	155
distance learning advanced training courses	70
study at advanced training courses	66

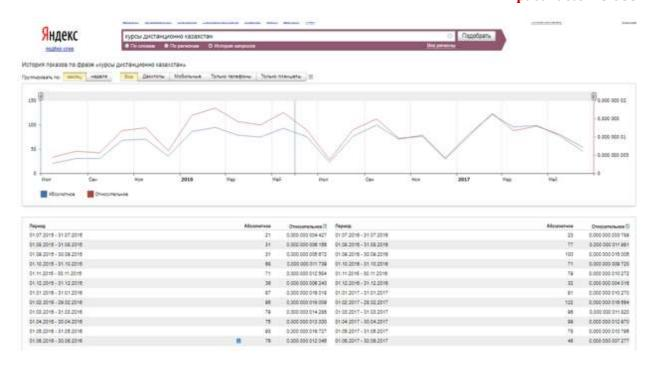
What was searched with the phrase "advanced training" - 566 searches a month

Search statistics	Searches	a
	month	
advanced training	566	
distance learning advanced training	117	

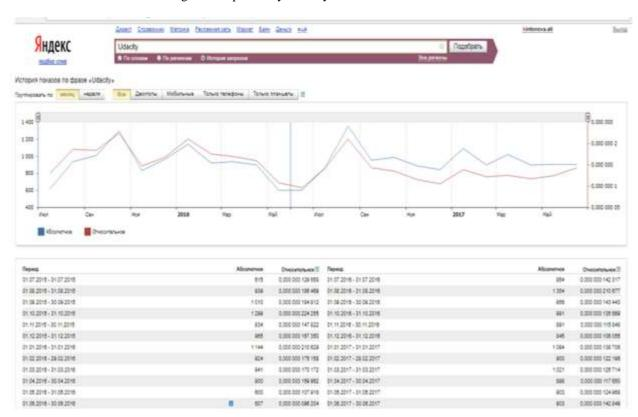
"Distance learning advanced training" — 1 372 searches a month

Search statistics	Searches
	a month
distance learning advanced training courses	1 372
+my university distance learning advanced training courses	997

[&]quot;Distance Learning Kazakhstan" - search history is shown in the figure below:



The demand for distance learning is exemplified by Udacity:



IV. POSSIBLE WAY OF SOLVING THE PROBLEM

The question arises about the development of an educational portal for the training of specialists in mass working professions and workers in the service economy. This helps to teach young people and other age categories of the population of all regions of Kazakhstan various types of entrepreneurial business and working professions; gives an opportunity to improve the skills of entrepreneurs by type of activity, as well as the possibility of retraining.

Distance learning will provide an opportunity for the unemployed population, including the unemployed youth of regions to get a profession on the spot and a qualified consultation to open individual entrepreneurial activities without leaving, and thus contribute to the development of small and medium-sized businesses in the regions.

On the basis of the educational platform "S.T.E.P (Skills To Educate People)", the portal "Business Academy "ATAMEKEN"" was implemented." This portal is aimed at partially - free distance learning in Kazakh and Russian languages for young people and people of other age categories for various types of entrepreneurial business.

"Business Academy "ATAMEKEN" distance learning portal will allow training non-employed people in different regions of the country for various types of entrepreneurial business and working professions. The process of distance learning can be accompanied by a rich and diverse educational material: video materials of domestic and foreign teachers, professors, as well as practitioners - producers; electronic materials (presentations, textbooks and books); intermediate and final test tasks; training programs; mobile services (mobile applications for training)



Fig.5 - Educational portal of distance learning "Business Academy "ATAMEKEN"

The distance learning process should be accompanied by a rich and diverse educational material:

- video materials of domestic and foreign teachers, professors, as well as practitioners production workers;
- electronic materials (presentations, textbooks and books);
- intermediate and final test tasks:
- training programs;
- mobile services (mobile applications for training);
- consultations of successful domestic businessmen and entrepreneurs.

Integration of resources related to education and aimed at developing the basic knowledge and professional competencies of beginners, current and future entrepreneurs across all regions of the country will ensure the acceleration of distance programs, create sites for global and domestic experts, scientists and business consultants.

Potential customers of the educational portal will be Kazakh-, Russian- speaking unemployed youth and people of other age categories, as well as people in need of advanced training of their professional and entrepreneurial activities and in need of retraining.

Development of an educational portal for the training of specialists in mass working professions and workers in the service economy. For all these professions educational platform will develop courses and teach. Modern educational tools will be used, involving the use of a rich and diverse educational material:

- Video materials of domestic and foreign teachers, professors, as well as practitioners production workers:
- Electronic materials (presentations, textbooks and books);
- Intermediate and final test tasks;
- Training programs;
- Mobile services (mobile applications for training);
- Consultations of successful domestic businessmen and entrepreneurs.

The educational portal for the training of specialists in mass working professions and workers in the service economy will train the unemployed population in the working professions in the regions of the country (remotely, partially free of charge (free of charge for passing the basic level of training) to various types of entrepreneurial business that are not sufficiently developed and have little competition in specific regions Kazakhstan.

V. CONCLUSION

Due to the low average density in Kazakhstan, it is necessary to introduce distance learning for the unemployed population, including the unemployed youth, which can contribute to the development of small and medium-sized businesses in the regions of Kazakhstan.

Distance learning will provide an opportunity on the spot to obtain a profession and a qualified consultation for the opening of individual entrepreneurial business, and will also promote the development of small and medium-sized businesses in the regions.

The portal will promote the development of small and medium-sized businesses, thereby, will help solve social problems and promote economic growth of the country's regions

Distance learning for the unemployed population for the small and medium-sized business sector in Kazakhstan is quite an urgent problem.

In perspective - integration of the portal with universities, business schools, private training centers, trainers (combining courses on relevant topics).

REFERENCES

- 1. Kintonova A.Zh., Kigizbaev A.A. Problema distancionnogo obucheniya netrudoustroennogo naseleniya dlya sektora malogo i srednego predprinimatel'stva v Kazahstane Ezhemesyachnyj mezhdunarodnyj nauchnyj zhurnal «INTERNATIONAL SCIENCE PROJECT», Turku, Finlyandiya, 1 chast' №5/2017, s. 15-19
- 2. Operational data on the main indicators of socio-economic development. http://stat.gov.kz
- 3. Current data of the Statistics Committee of the Ministry of National Economics of the Republic of Kazakhstan. The population of Kazakhstan. https://ru.wikipedia.org/wiki/
- 4. Kazakhstan in figures: statistics for May 2, 2016. https://vlast.kz/strana/17042-kazahstan-v-cifrah-statistika-za-2-maa-2016-goda.html
- 5. The main indicators of the labor market as of April 1, 2017. https://www.enbek.gov.kz/ru/node/344487
- 6. Reference on the main indicators of SMEs. Secretariat of the Committee for the Development of Small and Medium-sized Businesses of The National Chamber of Entrepreneurs of the Republic Kazakhstan "Atameken". https://www.google.kz
- 7. https://stat.gov.kz/getImg?id=ESTAT239545
- 8. https://stat.gov.kz/getImg?id=ESTAT104798
- 9. https://kapital.kz/economic/47824/kolichestvo-bezrabotnyh-v-kazahstane-rastet.html